## SIEMENS

## Data sheet

## 3SU1400-2AA10-1BA0



Contact module with 1 contact element, 1 NO, screw-type terminal, for floor mounting, Minimum order quantity 5 or a multiple thereof

product brand name	SIRIUS ACT
product designation	Contact module
product type designation	3SU1
Contact block/ lampholder	
socket design	other
General technical data	
product function positive opening	No
insulation voltage rated value	500 V
degree of pollution	3
type of voltage	
<ul> <li>of the operating voltage</li> </ul>	AC/DC
<ul> <li>of the input voltage</li> </ul>	AC/DC
surge voltage resistance rated value	6 kV
protection class IP	
<ul> <li>of the enclosure</li> </ul>	IP40
<ul> <li>of the terminal</li> </ul>	IP20
shock resistance	
<ul> <li>according to IEC 60068-2-27</li> </ul>	sinusoidal half-wave 15g / 11 ms
<ul> <li>for railway applications according to EN 61373</li> </ul>	Category 1, Class B
vibration resistance	
<ul> <li>according to IEC 60068-2-6</li> </ul>	10 500 Hz: 5g
<ul> <li>for railway applications according to EN 61373</li> </ul>	Category 1, Class B
operating frequency maximum	3 600 1/h
mechanical service life (operating cycles) typical	10 000 000
electrical endurance (operating cycles) typical	10 000 000
thermal current	10 A
reference code according to IEC 81346-2	S
continuous current of the C characteristic MCB	10 A
Substance Prohibitance (Date)	10/01/2014
operating voltage	
• at AC	
— at 50 Hz rated value	5 500 V
— at 60 Hz rated value	5 500 V
<ul> <li>at DC rated value</li> </ul>	5 500 V
Power Electronics	
contact reliability	One maloperation per 100 million (17 V, 5 mA), one maloperation per 10 million (5 V, 1 mA)
Auxiliary circuit	
design of the contact of auxiliary contacts	Silver alloy
number of NC contacts for auxiliary contacts	0
<ul> <li>lagging switching</li> </ul>	0

number of NO contacts for auxiliary contacts	1
<ul> <li>leading contact</li> </ul>	0
operational current at AC-12	
<ul> <li>at 24 V rated value</li> </ul>	10 A
<ul> <li>at 48 V rated value</li> </ul>	10 A
<ul> <li>at 110 V rated value</li> </ul>	10 A
<ul> <li>at 230 V rated value</li> </ul>	8 A
<ul> <li>at 400 V rated value</li> </ul>	8 A
operational current at AC-15	
<ul> <li>at 24 V rated value</li> </ul>	6 A
<ul> <li>at 48 V rated value</li> </ul>	6 A
<ul> <li>at 110 V rated value</li> </ul>	6 A
<ul> <li>at 230 V rated value</li> </ul>	6 A
<ul> <li>at 400 V rated value</li> </ul>	3 A
<ul> <li>at 500 V rated value</li> </ul>	1.4 A
operational current at DC-12	
<ul> <li>at 24 V rated value</li> </ul>	10 A
<ul> <li>at 48 V rated value</li> </ul>	5 A
• at 110 V rated value	2.5 A
• at 230 V rated value	1 A
• at 400 V rated value	0.3 A
• at 500 V rated value	0.3 A
operational current at DC-13	
at 24 V rated value	3 A
<ul> <li>at 48 V rated value</li> </ul>	1.5 A
<ul> <li>at 110 V rated value</li> </ul>	0.7 A
<ul> <li>at 230 V rated value</li> </ul>	0.3 A
<ul> <li>at 400 V rated value</li> </ul>	0.1 A
• at 500 V rated value	0.1 A
Connections/ Terminals	
type of electrical connection	screw-type terminals
type of connectable conductor cross-sections	
solid with core end processing	2x (0.5 0.75 mm²)
<ul> <li>solid without core end processing</li> </ul>	2x (1.0 1.5 mm <sup>2</sup> )
<ul> <li>finely stranded with core end processing</li> </ul>	2x (0.5 1.5 mm <sup>2</sup> )
<ul> <li>finely stranded without core end processing</li> </ul>	2x (1,0 1,5 mm <sup>2</sup> )
at AWG cables	2x (18 14)
tightening torque with screw-type terminals	0.8 0.9 N·m
Ambient conditions	
ambient temperature	-25 +70 °C
during operation	-25 +70 °C
• during storage	
environmental category during operation according to IEC 60721	3M6, 3S2, 3B2, 3C3 (without salt spray), 3K6 (with relative humidity of 10 95%, no condensation in operation permitted)
Installation/ mounting/ dimensions	
	floor mounting
fastening method	floor mounting
of modules and accessories	Floor mounting
height	33.2 mm
width	9.8 mm
depth	27.7 mm
suitability for integration	No.
plastic enclosure	Yes
metal enclosure	Yes
Certificates/ approvals	
General Product Approval	
Confirmation	
CSA CCC	UL VDE

General Product Approval	Declaration of Conformity		Test Certificates		Marine / Shipping
EHC	CE EG-Konf.	UK CA	<u>Type Test Certific-</u> ates/Test Report	Special Test Certific- ate	ABS
Marine / Shipping			other	Environment	
Lloyd's Register us	PRS	RINA	<u>Confirmation</u>	Environmental Con- firmations	

Further	inform	nation
UIUIEI		nauon

Siemens has decided to exit the Russian market (see here).

https://press.siemens.com/global/en/pressrelease/siemens-wind-down-russian-business

Siemens is working on the renewal of the current EAC certificates.

Please contact your local Siemens office on the status of validity of the EAC certification if you intend to import or offer to supply these products to an EAC relevant market (other than the sanctioned EAEU member states Russia or Belarus).

Information on the packaging

https://support.industry.siemens.com/cs/ww/en/view/109813875

Information- and Downloadcenter (Catalogs, Brochures,...)

https://www.siemens.com/ic10

Industry Mall (Online ordering system)

https://mall.industry.siemens.com/mall/en/en/Catalog/product?mlfb=3SU1400-2AA10-1BA0

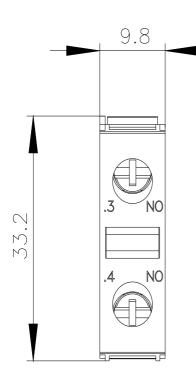
Cax online generator

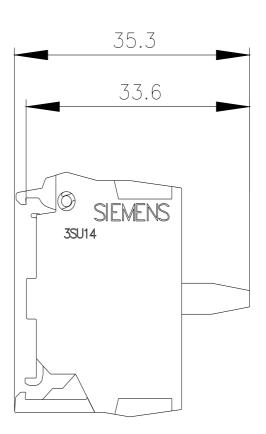
http://support.automation.siemens.com/WW/CAXorder/default.aspx?lang=en&mlfb=3SU1400-2AA10-1BA0

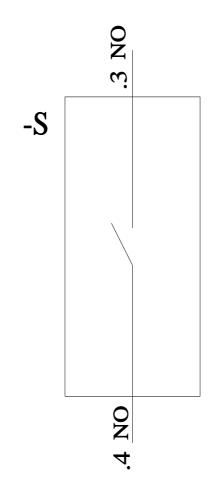
Service&Support (Manuals, Certificates, Characteristics, FAQs,...)

https://support.industry.siemens.com/cs/ww/en/ps/3SU1400-2AA10-1BA0

Image database (product images, 2D dimension drawings, 3D models, device circuit diagrams, EPLAN macros, ...) http://www.automation.siemens.com/bilddb/cax\_de.aspx?mlfb=3SU1400-2AA10-1BA0&lang=en







last modified:

3/9/2022 🖸